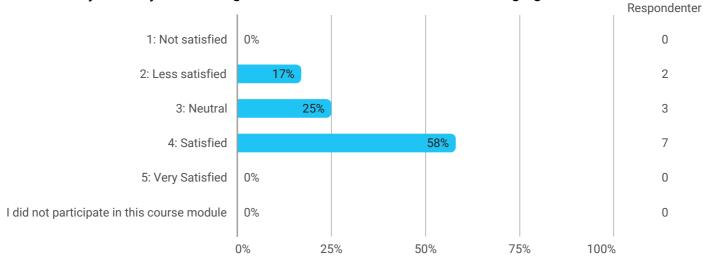
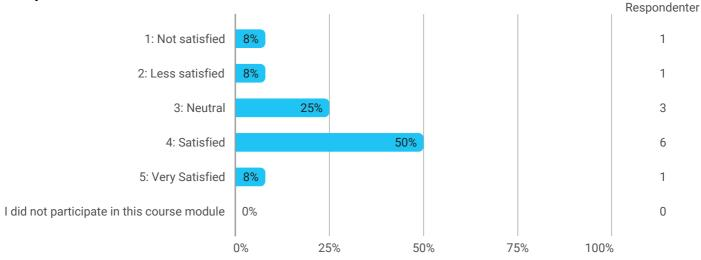
SPLM1/SP1 KBH E20

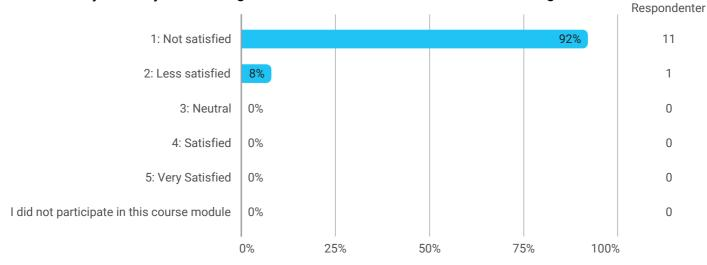
How would you rate your learning outcome of the course module: Managing the Use of Land?



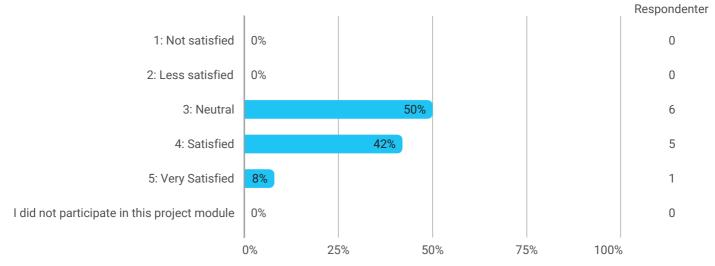
How would you rate your learning outcome of the course module: Geocomputation and Spatial Analytic?



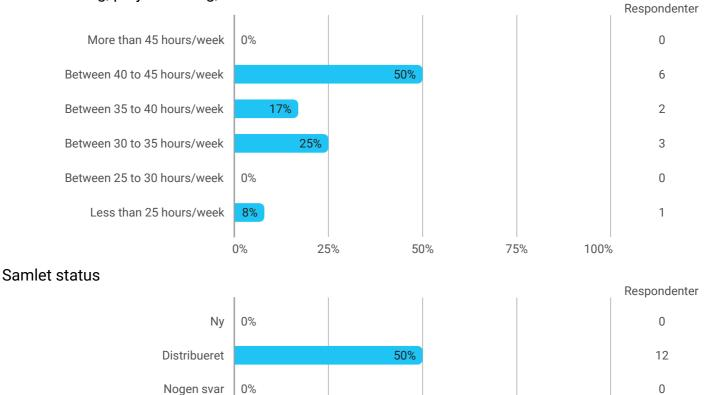
How would you rate your learning outcome of the course module: Positioning?



How would you rate your learning outcome of the project module: Surveying, Geoinformatics and Land Management in a Cross-disciplinary Perspective?



During the semester: How many hours per week did you spend on preparation for and participation in the teaching, project writing, etc.?



50%

50%

75%

12

0

100%

Gennemført

Frafaldet

0%

25%

0%